Metal recovery of solid metallurgical wastes. Galvanostatic electroextraction of copper from sulphate electrolytes containing Zn²⁺ and Fe²⁺ ions

G.A. Hodjaoglu, I.S. Ivanov

Institute of Physical Chemistry, Bulgarian Academy of Sciences, Acad. G. Bonchev Str., bl.11, 1113 Sofia, Bulgaria.

Received August 2, 2012; Accepted September 26, 2012

The electroextraction of copper from acidic (130 g/L H₂SO₄) sulphate electrolytes in the presence of zinc or ferrous ions was studied by means of galvanostatic methods. The coatings, deposited from electrolytes containing 1 g/L Cu^{2+} and 50 g/L Zn^{2+} , are composed predominantly of Zn (80-90%). The coatings are black and powdery. Pure Cu coatings are produced at 1 A/dm² in electrolytes containing 10 g/L Cu^{2+} and 50 g/L Zn^{2+} . The deposits are light red, smooth and semi-bright. Current efficiency of Cu deposition at 2 A/dm² from electrolytes containing 10 g/L Cu^{2+} abruptly declines with the increase in Fe²⁺ concentration. It is higher than 90% and is practically independent of Fe²⁺ concentration during deposition from electrolytes containing 50 g/L Cu^{2+} . The coatings obtained from electrolytes containing 10 g/L Cu^{2+} in the presence of Fe²⁺ ions are dark red, rough and math and those obtained from electrolytes containing 50 g/L Cu^{2+} are light red, smooth and bright. The results of the microprobe analysis indicate that in both cases the coatings are of pure copper.

Keywords: copper; zinc; iron; electrodeposition; electroextraction

INTRODUCTION

After a number of pyro- or hydrometallurgical ore treatments, large amounts of wastes with high metal content remain (Table 1).

There are numerous papers dedicated to the recovery of metals by electrolysis from scrap metal pickling wastewater [10], gold plant waste streams copper-cyanide [11], spent electroplating electrolytes [12], and stripping solutions in the manufacture of printed circuit boards [13]. Copper electrodeposition onto porous, fluidized and spouted bed electrodes and the treatment of coppercontaining waste streams is studied by J. W. Evans et al. [14]. A study of Fe removal from Cu leachate by limestone precipitation followed by direct electrowinning of Cu has been conducted by B. Zhang [15]. The recovery of Cu from printed circuit board scraps, containing (in wt. %): Cu (24.3-30.2), Fe (0.08-0.18) and Sn (2.5 - 4.9) by mechanical processing and electrometallurgy is demonstrated by H. M. Veit et al. [16]. The recovery of Cu and Sn from waste stripping solutions containing 2–40 g/L Cu and 150 g/L SnO2 is studied by S. Roy and R. Buckle [17]. M. Aghazadeh et al. [18] developed the fundamentals of a method for the direct recovery of Cu from brass (Cu-30 wt.% Zn) scrap based on simultaneous electrolytic dissolution of the scrap at the anode and electrodeposition of Cu at the cathode in an acidified sulfate electrolyte. L. Petkov and B. Spasov [19] found out that electrolytic Cu extraction from dilute H_2SO_4 solutions on a pulsating cathode permits complete Cu extraction from these solutions. L. Petkov and I. Dardanova [20] established that electrolysis from dilute H_2SO_4 solutions by a fluidized bed cathode reduces the Cu content from 1 g/L to 0.2-0 5 mg/L.

These methods, however, are inapplicable to the extraction of metals from solid wastes like powders, cakes, dusts, drosses, scraps, etc., where the content of non-ferrous metals is much higher. Though these hard waste products contain Cu and Zn in commensurate amounts, there are no data available in the literature reporting of attempts to electroextract them separately.

In the literature we have met only one paper concerning the influence of little amounts of Zn^{2+} on Cu electrodeposition. Muresan *et al.* [1] have observed that during electrowinning of Cu from wastes the deposits morphology slightly differs in the presence of Zn^{2+} . This suggests that Zn^{2+} ions are electrosorbed at the interface and slightly modify the effective surface of the copper deposits. The changes occur at small Zn^{2+} additions and there are no significant differences between the deposits obtained with Zn^{2+} concentrations of 0.05 and 0.5 g/L.

^{*} To whom all correspondence should be sent:

E-mail: isivanov@ipc.bas.bg

G.A. Hodjaoglu, I.S. Ivanov: Metal recovery of solid metallurgical wastes. Galvanostatic electroextraction of copper...

Waste	Metal content, wt.%		
"Blue powder" that results from condensing	Zn (25-41), Pb (20-25), Fe (3-5),		
furnace gases during the thermometallurgical	Cu (0.5-1) [1, 2].		
processing of non-ferrous ores.			
Cakes obtained during purification of the			
electrolytes for zinc electrowinning:			
1. Copper cake	Cu (36-54), Zn (5-10) [3].		
2. Copper-cadmium cake	Cu (10), Zn (30), Cd (12) [3].		
3. Collective cake	Cu (5.8), Zn (35.9), Cd (7.2) [3].		
4. Cobalt-nickel cake	Cu (25), Zn (20), Cd (3) [3].		
5. Lead-zinc cake	Zn (17-22), Pb (4.5-7), Cu (1.8-4.5), Fe		
	(23-27) [3].		
Flue dusts at a secondary copper smelter treated	Zn (40-65), Cu (1-6), (Pb 6-20),		
in the electrowinning zinc plant.	Fe (0.1-1.5) [4].		
Flue zinc dust in smelting processes.	Zn (19.4), Fe (24.6), Cu (0.42) [5].		
Mixture of zinc scrap and zinc dross resulting	Zn (51.01), Cu (2.7), Fe (1.6), Pb (4.28)		
from the zinc cathode industry.	[6].		
Cake from a Waelz kiln processing zinc-lead carbonate ores.	Zn (11.3), Fe (8.3), Pb (24.6) [7].		
Beta cake at the cadmium plant in the cobalt	Zn (8.0-9.5), Co (0.5-1.4), Fe (2.3 –		
removing stage.	5.6), Cu (1.1) [8].		
Cementates obtained during the treatment of the Zn sulphate leach liquor with As_2O_3 and Zn powder.	Cu (28.6), Zn (22.4) [9].		

We found only three papers that discuss the influence of ferric and ferrous ions on the electroextraction of Cu from electrolytes with low metal concentration. Dew and Phillips [21] studied their effect on the cathodic and anodic reactions for dilute (5 g/L) acid CuSO₄ electrolytes with varying concentrations and mixtures of reacting species. The cathodic reduction of Fe^{3+} to Fe^{2+} leads to a significant decrease in current efficiency of deposition at high Fe³⁺ concentrations. Re-oxidation of Fe^{2+} to Fe^{3+} at the anode will compound the effect of Fe³⁺ concentration on the current efficiency. The same authors [22] also investigated the effect of Fe²⁺ and Fe³⁺ on the efficiency of Cu electrowinning from solutions containing less than 2 g dm⁻³ Cu²⁺, with an equivalent or higher concentration of iron as Fe^{2+} and Fe^{3+} . Experiments showed that the current efficiency decreased in proportion to the increase in Fe³⁺ concentration. The work has shown that the Chemelec cell can achieve reasonable efficiencies for direct electrowinning from dilute leach liquors. Das and Gopala Krishna [23] studied the influence of Fe^{3+} concentration (varied from 0.5 to 6.0 g/L) on current efficiency, power consumption and cathode quality during Cu electrowinning in an open channel cell. A decrease in current efficiency started with increasing Fe³⁺ concentration at each of the flow rates studied. When Fe^{2+} was added to a Cu^{2+} - Fe^{3+} electrolyte, the harmful effect of Fe³⁺ on the current efficiency was reduced. More than 90% current efficiency

may be achieved if the Fe³⁺/ Fe²⁺ ratio is maintained ≤ 1 . A marginal increase in the current efficiency was observed at an increase in Cu²⁺ concentration. This may be due to the fact that upon increasing Cu²⁺ concentration in the bath, the solution viscosity increases, which impedes the distribution of Fe³⁺ over the cathode surface. A decrease in current efficiency was observed when Fe³⁺ concentration was increased from 1.0 to 2.0 g/L at each H₂SO₄ concentration.

The literature review shows that the problem concerning the recovery of metals by electrolysis from hard wastes is neglected.

The aim of this paper is to study the influence of electrolyte composition and electrolysis conditions on the process of metal recovery from acidic sulphate electrolytes containing Cu^{2+} , Zn^{2+} and Fe^{2+} ions in ratios close to the proportion of these metals in the solid metallurgical wastes.

EXPERIMENTAL

Galvanostatic deposition was carried out in a 0.5 dm³ bath on rolled copper cathodes (5.0 cm²) at current densities of 0.5, 1, 2 or 5 A/dm² using two Pb-Ag (1%) anodes. Cu cathodes were degreased in an ultrasonic bath and etched in dilute (1:1) solution of HNO₃. The potentials of deposition were measured using mercury/mercurous sulphate electrode in 0.5M H₂SO₄ (SSE), its potential *vs*. NHE being +0.720 V.

Electrolyte composition, g/L	i, A/dm²	E, V	Deposit composition, %		Coating
		Cu cath.	Cu	Zn	appearance
$\begin{array}{c} Cu^{2+}-1\\ Zn^{2+}-50\\ H_2SO_4-130\end{array}$	1	-1.425	16.2	83.8	black powdery
	5	-1.665	12.0	88.0	black powdery
$\begin{array}{c} Cu^{2+}10\\ Zn^{2+}50\\ H_2SO_4130\end{array}$	1	-0.460	100.0	0.0	orange smooth semi-bright
	5	-0.655	95.1	4.9	dark red spongy brittle

Table 2. Cathodic potentials, Cu and Zn content (in wt.%), phase composition and surface appearance of coatings obtained after 30 min deposition on copper cathodes.

The applied current densities in this study are adequate to the conditions for industrial metals plating. Usually plant Cu electroextraction or electrorefining is carried out at current densities of 1 - 3 A/dm², whereas the current density (5 A/dm²) is a plant condition for Zn electroextraction. Cu²⁺, Zn²⁺ and Fe²⁺ concentrations were selected taking into account the ratio between these metals in waste products generated from nonferrous metallurgical industry.

 Cu^{2+} ions (as $CuSO_4.5H_2O$) were added to electrolytes containing 220 g/L $ZnSO_4.7H_2O$ (50 g/L Zn^{2+}) and 130 g/L H_2SO_4 . Fe $^{2+}$ ions (as FeSO_4.7H_2O) were added to electrolytes containing 10 or 50 g/L Cu^{2+} and 130 g/L H_2SO_4 . Both Cu^{2+} and Fe $^{2+}$ ions were added to electrolytes containing 220 g/L $ZnSO_4.7H_2O$ (50 g/L Zn^{2+}) and 130 g/L H_2SO_4 .

Metal deposition was carried out at a practically constant concentration of Cu^{2+} , Zn^{2+} or Fe^{2+} ions. The Cu^{2+} concentration decreases only by 0.05 – 0.4% after 30 minutes and by 0.5 - 4% after 5 hours of deposition.

X-ray powder diffraction patterns for phase identification (characterization) of the deposits were recorded in the angle interval 20 - 110 (2 θ) on a Philips PW 1050 diffractometer equipped with Cu K α tube and scintillation detector. The surface morphology of the deposits was examined and EDX Analysis was performed by scanning electron microscopy (SEM) using a JEOL JSM 6390 microscope.


Electroextraction of Cu in the presence of Zn^{2+} ions.

The data in Table 2 show that an increase in Cu^{2+} concentration in the electrolyte results in a decrease in the Zn content in the deposits. On the contrary, an increase in the current density yields an

increase in the content of Zn in the coatings. In electrolytes with low concentration of Cu^{2+} (1 g/L), the cathodic potentials are highly negative at both current densities, which facilitates the deposition of Zn. Besides, at the low Cu²⁺ concentration level, deposition of Cu occurs at a limiting diffusion current density (about 2 mA/cm²), which probably further decreases on longer deposition. This finding could explain the low content of Cu in the obtained coatings. There are no such diffusion limitations for the Zn^{2+} ions and hence this metal is deposited at the current density typical of electrochemical kinetics. At the higher Cu^{2+} concentration (10 g/L) the process of Cu deposition is not impeded by diffusion limitations and becomes predominating, as Cu is a more electropositive metal. At 1 A/dm², when the cathodic potential is between -0.460 and -0.485 V, a pure Cu coating is deposited, whereas at 5 A/dm^2 , when the potential is more negative, the obtained coatings contain 4.9% Zn phase as well. Figures 1a and b show SEM pictures of coatings obtained after 30 min deposition at 1 (1a) or 5 (1b) A/dm² in electrolytes containing 1 g/L Cu^{2+} , 50 g/L Zn^{2+} and 130 g/L H₂SO₄. In both cases the deposits are composed predominantly of Zn (between 80 and 90%). The coatings are black in color and powdery. Figures 2a and 2b show SEM pictures of coatings obtained after 30 min deposition from electrolytes containing 10 g/L Cu^{2+} , 50 g/L Zn²⁺ and 130 g/L H₂SO₄. The coatings obtained at 1 A/dm² (2a) are light red in color with smooth and semi-bright surface. They are composed of pure Cu. The coatings deposited at 5 A/dm² (2b), however, are dark red, spongy and brittle. The coatings composition is 95.1% Cu and only 4.9% Zn.

Figures 3a and b show the SEM micrographs of pure copper coatings obtained after 30 min

G.A. Hodjaoglu, I.S. Ivanov: Metal recovery of solid metallurgical wastes. Galvanostatic electroextraction of copper...



(a)

Fig. 1a. SEM micrographs of coatings obtained after 30 min deposition in an electrolyte, containing (g/L): Cu²⁺ - 1, Zn^{2+} - 50 and $H_2SO_4 - 130$ at 1 A/dm².

Fig. 1b. SEM micrographs of coatings obtained after 30 min deposition in an electrolyte, containing (g/L): Cu²⁺ - 1, Zn^{2+} - 50 and $H_2SO_4 - 130$ at 5 A/dm².




Figure 2a. SEM micrographs of coatings obtained after 30 min deposition in an electrolyte, containing (g/L): Cu²⁺ - 10, Zn^{2+} - 50 and $H_2SO_4 - 130$ at 1 A/dm².

Figure 2b. SEM micrographs of coatings obtained after 30 min deposition in an electrolyte, containing (g/L): Cu^{2+} - 10, Zn^{2+} - 50 and $H_2SO_4 - 130$ at 5 A A/dm².





Figure 3a. SEM micrographs of coatings obtained after 5 h deposition in an electrolyte, containing (g/L): Cu²⁺ - 10, Zn^{2+} - 50 and $H_2SO_4 - 130$ at 1 A/dm².

Figure 3b. SEM micrographs of coatings obtained after 5 h deposition in an electrolyte, containing (g/L): Cu²⁺ - 20, Zn^{2+} - 50 and $H_2SO_4 - 130$ at 1 A/dm².

deposition at current density 1 A/dm² and potentials between -0.430 and -0.530 V vs SSE in electrolytes containing (g/L) Cu²⁺ - 10 or 20 and H₂SO₄ – 130. The coating obtained in the electrolyte containing 10 g/L Cu²⁺ is dark red, rough and brittle (Figure 3a). The coating obtained in the electrolyte, containing 20 g/L Cu²⁺ is light red, smooth and semi-bright (Figure 3b). Light red, smooth and semi-bright coatings of pure Cu deposit are obtained at current density 0.5 A/dm² in electrolytes containing 10 or 20 g/L Cu²⁺. The current yield of Cu deposition is 97 – 99% in all cases.

Electroextraction of Cu in the presence of Fe^{2+} ions.

Figure 4 shows the dependence of current efficiency of Cu deposition (CE_{Cu}) on Fe²⁺ concentration. It is seen that CE_{Cu} sharply decreases with the increase in Fe^{2+} concentration during deposition in electrolytes containing 10 g/L Cu²⁺ and 130 g/L H₂SO₄ at a current density of 2 A/dm² (curve 1) and in electrolytes containing 50 g/L Cu^{2+} and 130 g/L H₂SO₄ at a current density of 1 A/dm² (curve 2). It is higher than 90% and is practically Fe^{2+} concentration independent on during deposition in electrolytes containing 50 g/L Cu²⁺ and 130 g/L H₂SO₄ at a current density of 2 A/dm² (curve 3). The very weak influence of Fe^{2+} on the electroextraction of Cu from electrolytes containing 50 g/L Cu²⁺ can be explained by the impeded access to the cathode of the Fe³⁺ ions formed on the anodes [23]. The reduction of ferric ions to ferrous ions on the cathode and the increased H₂ evolution may lead to a decrease in Cu current efficiency. This is, probably, the reason for the significantly



lower current efficiency when the concentrations of Cu^{2+} and Fe^{2+} are equal (10 g/L).

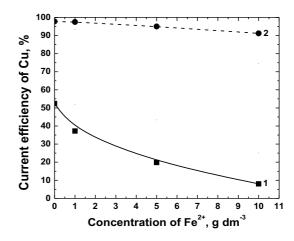


Figure 4. Dependence of the current efficiency of 5 hours galvanostatic deposition of copper as a function of Fe²⁺ concentration. Electrolytes: 1) 10 g/L Cu²⁺ and 130 g/L H₂SO₄, current density 2A/dm²; 2) 50 g/L Cu²⁺ and 130 g/L H₂SO₄, current density 1 A/dm²; 3) 50 g/L Cu²⁺ and 130 g/L H₂SO₄, current density 2 A/dm².

Figures 5a and b present SEM micrographs of copper coatings deposited for 5 h at 2 A/dm² in electrolytes containing 10 g/L Cu²⁺, 10 g/L Fe²⁺ and 130 g/L H₂SO₄ (Figure 5a) and 50 g/L Cu²⁺, 10 g/L Fe²⁺ and 130 g/L H₂SO₄ (Figure 5b). It is observed that coatings obtained from electrolytes containing 10 g/L Cu²⁺ in the presence of Fe²⁺ ions are dark red, rough and mat, probably, as a result of increased hydrogen evolution. The coatings obtained from electrolytes containing 50 g/L Cu²⁺ are light red, smooth and bright. The results of the microprobe analysis indicate that all coatings are of pure copper.




Figure 5a. SEM micrograph of Cu coating obtained in an electrolyte containing 10 g dm⁻³ Cu²⁺, 10 g dm⁻³ Fe²⁺ and 130 g dm⁻³ H₂SO₄. Current density 2A A/dm². Potential -0.615 V. Deposition time 5 h. **Figure 5b.** SEM micrograph of Cu coating, obtained in an electrolyte, containing Cu²⁺ - 50 g dm⁻³, Fe² - 10 g dm⁻³ and H₂SO₄ - 130 g dm⁻³. Current density 2A/dm². Deposition time 5 h.

Electroextraction of Cu in the simultaneous presence of Zn^{2+} and Fe^{2+} ions.




Figure 6. SEM micrograph of Cu coating, obtained in electrolytes, containing (g/L): $Cu^{2+} - 50$, $Zn^{2+} - 50$, $Fe^{2+} - 10$ and $H_2SO_4 - 130$. Current density 2 A/dm². Deposition time 5 h.

Figure 6 show deposit composition, surface appearance and SEM images of a copper coating deposited for 5 h at 2 A/dm² current density in an electrolyte containing 50 g/L Cu²⁺, 50 g/L Zn²⁺, 10 g/L Fe²⁺ and 130 g/L H₂SO₄. It is seen that the simultaneous presence of Zn²⁺ and Fe²⁺ ions leads to obtaining of a fine-grained coating similar to the coating obtained in the electrolyte containing only 50 g/L Cu²⁺ and 10 g/L Fe²⁺ (Figure 5b). The coating is light red in color, smooth and semibright. The microprobe analysis evidences that the coating is of pure copper.

CONCLUSION

Depending on the ratio between Cu^{2+} and Zn^{2+} ions in the electrolyte, conditions can be created favoring deposition of pure Cu and Zn phases, as well as an alloyed Cu-Zn phase with a different composition.

The coatings produced by means of from galvanostatic deposition electrolytes containing 1 g/L $\bar{C}u^{2+},$ 50 g/L Zn^{2+} and 130 g/L H₂SO₄ are composed predominantly of Zn (80-90%). The coatings are black, smooth and powdery. Pure Cu coating is produced by deposition at 1 A/dm² in an electrolyte containing 10 g/L Cu^{2+} , 50 g/L Zn²⁺ and 130 g/L H₂SO₄. Alloyed Cu-Zn coatings are produced at 5 A/dm² with Zn content of 4.9%. The coating deposited at 1 A/dm^2 is orange in color, smooth and semi-bright, while the coating obtained at 5 A/dm² is dark red, spongy and brittle.

To produce fine-grain, dense and smooth coatings of pure Cu in the presence of Zn^{2+} ions, the concentration of Cu^{2+} ions in the electrolyte should

be higher than 10 g/L and the current density should not exceed 1 A/dm^2 .

On galvanostatic Cu deposition at 2 A/dm² from electrolytes containing 10 g/L Cu²⁺ and 130 g/L H₂SO₄, the current efficiency abruptly declines with the increase in Fe²⁺ concentration from 1 to 10 g/L. The coatings obtained at a current density of 2 A/dm² from electrolytes containing 10 g/L Cu²⁺ and 10 g/L Fe²⁺ are of pure copper, dark red in color, brittle and powdery.

The current efficiency of copper electrodeposition in electrolytes containing 50 g/L Cu^{2+} and 130 g/L H_2SO_4 is higher than 90% and slightly decreases with the increase in Fe²⁺ concentration. The coatings are of pure copper, light red in color, smooth and semi-bright in appearance.

On galvanostatic deposition at 2 A/dm² from electrolytes containing 50 g/L Cu²⁺, 50 g/L Zn²⁺, 10 g/L Fe²⁺ and 130 g/L H₂SO₄, the obtained coatings are of pure copper, light red in color, smooth and semi-bright.

REFERENCES

- 1.L. Muresan, A. Nicoara, S. Varvara, G. Maurin, *J Appl Electrochem.*, **29**, 719 (1999).
- 2.L. Muresan, S. Varvara, G. Maurin, S. Dorneanu, *Hydrometallurgy*, **54**, 1 (2000).
- 3.V.D. Karoleva, Metallurgy of heavy non-ferrous metals, Part II, c/o Jusautor, Sofia (1986).
- 4.R. Kammel, M. Goktepe, H. Oelmann, *Hydrometallurgy*, **19**, 11 (1987).
- 5.M.K. Jha, V. Kumar, R.J. Singh, *Resources, Conservation and Recycling*, **33**, 1 (2001).
- 6.L.J.L. Blanco, V.F.M. Zapata, D. De Juan Garcia, *Hydrometallurgy*, **54**, 41 (1999).
- 7.M.D. Turan, H.S. Altundogan, F. Tumen, *Hydrometallurgy*, **75**, 169 (2004).
- 8.R. Raghavan, R.N. Upadhyay, *Hydrometallurgy*, **51**, 207 (1999).
- 9.D. Melzner, J. Tilkowski, A. Mohrmann, W. Poppe, W. Halwachs, K. Schogerl, *Hydrometallurgy*, 13, 105 (1984).
- 10.J.-S. <u>Huang</u>, I.-C. <u>Lee</u>, B.-J. <u>Lin</u>, *Water Sci. Technol.*, **28** (7), 223 (1993).
- 11.F.A. Lemos, L.G.S. Sobral, A.J.B. Dutra, *Minerals Engng*, **19**, 388 (2006).
- 12.A.J.B. Dutra, G.P. Rocha, F.R. Pombo, *J. Hazard. Mat.*, **152**, 648 (2008).
- 13.K. Scott, X. Chen, J.W. Atkinson, M. Todd, R.D. *Resources, Conservation and Recycling*, **20**, 43 (1997).
- 14.J.W. Evans, R. Ding, A. Neugebauer, F.M. Doyle, V. Jirichy, *Proc. Metal Separation Technologies III* – Prof. Holappa Honorary Symposium, Copper Mountain, Colorado (2004).

- 15.B. Zhang, 4th International Conference COPPER 99-COBRE 99, 669 (1999).
- 16.H.M. Veit, A. M. Bernardes, J. Z. Ferreira, J. A. S. Tenorio, C. de Fraga Malfatti, *J. Hazard. Mat.*, B137, 1704 (2006).
- 17.S. Roy, R. Buckle, *Separ.Purif.Technol.* **68**, 185 (2009).
- 18.M. Aghazadeh, A. Zakeri, M.Sh. Bafghi, *Hydrometallurgy*, **111–112**, 103 (2012).
- 19.L. Petkov, B. Spasov, J. Environ. Protectn Ecol., 9, 375 (2008).
- 20.L. Petkov, I. Dardanova, J. Environ. Protectn Ecol., 9, 384 (2008).
- 21.D.W. Dew, C.V. Phillips, *Hydrometallurgy*, **14**, 331 (1985).
- 22.D.W. Dew, C.V. Phillips, *Hydrometallurgy*, <u>14</u>, 351 (1985).
- 23.S.C. <u>Das.</u> P.G. <u>Krishna, Int.J. Mineral Process.</u>, **46**, 9 (1996).

ИЗВЛИЧАНЕ НА МЕТАЛИ ОТ ТВЪРДИ МЕТАЛУРГИЧНИ ОТПАДЪЦИ. ГАЛВАНОСТАТИЧНА ЕЛЕКТРОЕКСТРАКЦИЯ НА МЕД ОТ СУЛФАТНИ ЕЛЕКТРОЛИТИ, СЪДЪРЖАЩИ Zn²⁺ И Fe²⁺ ЙОНИ

Г. А. Ходжаоглу, Ив. С. Иванов

Институт по физикохимия "Акад. Р. Кашиев", Българска академия на пауките, ул. "Акад. Г. Бончев", блок 11, София 1113

Постъпила на 2 август 2012 г.; приета на 26 септември, 2012 г.

(Резюме)

Посредством галваностатични методи е изследвана електроекстракцията на мед от сернокисели (130 g/L) сулфатни електролити в присъствието на Zn^{2+} или Fe^{2+} йони. Покритията, отложени от електролити, съдържащи 1 g/L Cu^{2+} и 50 g/L Zn^{2+} са съставени предимно от Zn (80-90%). Покритията са черни и прахообразни. Покритията от чиста мед се получават при 1 A/dm² от електролити, съдържащи 10 g/L Cu^{2+} и 50 g/L Zn^{2+} . Покритията са светлочервени на цвят, гладки и полублестящи. Добивът по ток на медното отлагане при 2 A/dm² от електролити, съдържащи 10 g/L Cu^{2+} и 50 g/L Zn^{2+} . Добивът по ток е по-висок от 90% и прктически не зависи от концентрацията на Fe^{2+} при отлагане от електролити, съдържащи 50 g/L Cu^{2+} . Покритията, получени от електролити, съдържащи 10 g/L Cu^{2+} в присъствието на Fe^{2+} йони са тъмночервени, грапави и матови, а тези получени от електролити, съдържащи 50 g/L Cu^{2+} са светлочервени, Грапави и матови, а тези получени от електролити, съдържащи 50 g/L Cu^{2+} са светлочервени, грапави и матови, а тези получени от електролити, съдържащи 50 g/L Cu^{2+} са светлочервени, грапави и матови, а тези получени от електролити, съдържащи 50 g/L Cu^{2+} са светлочервени, гладки и блестящи. И в двата случая покритията са от чиста мед.